# **BLOCK SERIES H2**



LED LIGHTING FOR HARSH AND HAZARDOUS AREAS FLOOD & HIGHBAY



# PIONEERING INDUSTRIAL ILLUMINATION FOR HARSH & HAZARDOUS CONDITIONS

- A leading manufacturer of premium LED lights for demanding work conditions
- Headquartered in California, products assembled in the USA
- Servicing global clients across 4 continents in metal processing, oil & gas, marine, manufacturing
- Renowned for quality, dependability, client care and uncompromising safety standards



## **WHY CHOOSE RED SKY**

#### **SERIOUSLY SAFE LIGHTS**

- · Rigorously tested in our professional labs
- · Surpassing industry certifications and safety protocols
- Crafted with highest grade components for maximum durability

#### Majority of orders de

**▼ FAST DELIVERY**


- · Majority of orders delivered within 14 days
- Same day shipping for products in stock
- · Real-time order tracking for full transparency

#### **NOTITIES** TOP-NOTCH SERVICES

- · Team of experts for seamless support
- · Energy audit services, lighting simulation services
- · Hassle-free return policy and management

#### **NOTIONS** SUSTAINABLE SOLUTIONS

- · High luminous efficacy LEDs for energy savings
- · Conscious product design
- · Recyclable materials for products and packaging



# **BLOCK SERIES**



Designed to withstand hazardous environments, the Block Series excels with a luminous efficacy of 150 lumens per watt. It is certified for use in hazardous locations requiring explosion-proof fixtures where flammable gases, vapors and combustible dusts are present. Applications include oil and gas rigs, petrochemical plants, and other hazardous corrosive facilities.

With 10kV built-in surge protection, the Block Series enhances safety and working conditions. Its dimmable driver helps reduce light pollution, enhance the working environment, and save on energy costs. Its self-contained LED and driver compartment, coupled with external cooling fins, ensures reliable heat dissipation even in extreme temperatures up to 140°F (60°C) while its robust design and quality enable operation under temperatures as low as -40°F (-40°C). The remarkable 121,000-hour LED fixture life at 140°F (60°C) guarantees long-term operation of the facility. A rugged copper-free aluminum body and frame provide superior corrosion resistance for long-lasting durability.

With three optic options ranging from spot to flood, the Block Series offers flexibility for a variety of applications. Red Sky Lighting backs the Block Series with an industry-leading 10-year warranty and factory replacement. Choose the Block Series for exceptional performance, advanced safety, and unmatched durability in hazardous industrial environments.





# Excellent Heat dissipation

Safe and reliable heat

transfer - Offering a T-rating of T4A (CID2, CIID2) Self-contained LED and Driver compartment with external air-flow fins designed to perform in high ambient temperatures up to +140°F and as low as -40°F.

#### **№** Rugged Construction

Built to withstand extreme temperatures, vibration, water and dust. Copper-free aluminum body and frame for corrosion-resistant.

#### ■ 3 Optic Options

25°/ 60°/ 120° available for different applications from spot to flood for optimal light distribution.

## **RATINGS**

Class I Division 2, Groups A, B, C, D

Class II Division 2, Groups F, G

Class III

Class I, Zone 2, Group IIC Zone 22, Group IIIB

Simultaneous Presence

UL 1598 Wet Locations

UL 1598A Marine Outside Type

(Salt Water)

IP66 IK09

Salt Spray 720 hrs (ISO 9227)

## tions UL844

UL1598 UL1598A CSA C22.2 NO. 250.0 CSA C22.2 No. 137 DLC Standard\* FCC Part 15, Subpart B

**CERTIFICATIONS** 

<sup>\*</sup> Not all product variations listed on this page are DLC qualified. Visit <a href="https://www.designlights.org/search">www.designlights.org/search</a> to confirm qualification.

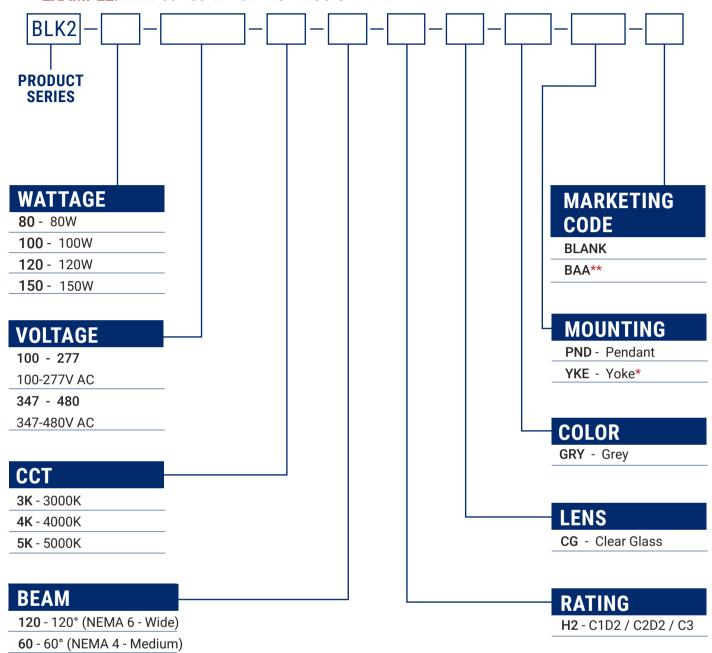
## **TECHNICAL PARAMETERS**

Specification	BLK2-H2-80	BLK2-H2-100	BLK2-H2-120	BLK2-H2-150		
	Electrical Parameters					
Power	80W	100W	120W	150W		
Rated Input Current(100V AC) Rated Input Current(277V AC) Rated Input Current(347V AC) Rated Input Current(480V AC)	0.740A 0.320A 0.256A 0.185A	0.925A 0.401A 0.320A 0.231A	1.111A 0.481A 0.384A 0.277A	1.388A 0.601A 0.480A 0.347A		
Voltage/Frequency	100-277V AC, 347-480V AC 50/60Hz					
Power Factor		≥0.90				
THD		<20%				
L70		121,000 hrs@	140°F			
Dimming		0-10V, Range	10-100%			
Surge Protection		6KV				
Supply Wire		12-18AWG, Ra	ited 90°C			
Warranty		LEDs: 10 years, Dr	iver: 7 years			
	Optical Parameters					
Lumen Output *	12,320Lm	14,162Lm	17,680Lm	21,227Lm		
Lumen Efficacy *		150Lm/	W .			
Available Beam Angle		25° / 60°	/ 120°			
Correlated Color Temperature (CCT)		3000K/4000	K/5000K			
Color Rendering Index (CRI)		Ra>7	0			
	Mech	anical Parameters				
Housing Material		die-cast al	uminum			
Hardware		Stainless s	steel 316			
Lens Material		Tempered	l Glass			
Mounting Options		Pendant, Yoke	e, Stanchion			
Product Weight	33.5lbs/	′15.2kg	33.7lbs/1	5.3kg		
Package Weight	35.6lbs	/16.2kg	35.8lbs/	16.3kg		
Cable Entry		(3) 3/4	' NPT			
Product Dimensions(L×W×H)	12.9×10.7×8.4in (328×271×214mm)					
Package Dimensions(L×W×H)	15.1×13.9×10in (383×353×255mm)					
	Environmental Parameters					
Vibration Resistance	1.5G ( ANSI C136.31 )					
Ambient Operating Temperature	-40°F ~ +140°F (-40°C ~ +60°C)					
T-Code Rating	C1D2 - T4A, C2D2 - T4A					
EPA wind rating (FT2)		1.715 (Yoke), 1.735 (S	tanchion)			

<sup>\*</sup> Value calculated based on 5000K and Clear glass ,varies to differrent spec.

## **NORDERING INFORMATION**

**EXAMPLE:** BLK2-80-100-277-5K-120-H2-CG-GRY-PND

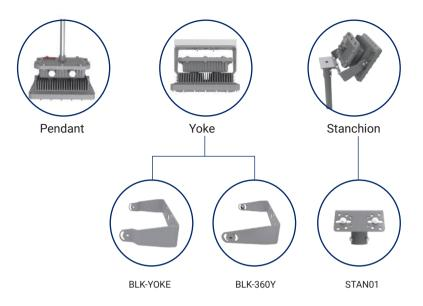


<sup>\*</sup> BLK-YOKE Pre-installed, Contact sales for other Yoke options.

25 - 25° (NEMA 3 - Narrow)

<sup>\*\*</sup> Buy American Act

## **MOUNTING ACCESSORIES**



<b>Mounting Method</b>	PN	Description	MPN Code
Yoke	BLK-YOKE	Yoke Mount BLK SERIES, SS304. Power Coated Grey RAL7037	309050055
	BLK-360Y	360" rotation Yoke Mount. BLK SERIES. SS304. Power Coated Grey RAL7037	201010115
Stanchion	STAN01*	Slip-Fit Stanchion Mount Kit for $\Phi2"$ (2 3/8" OD) Poles Non-threaded, SUS304, powder coated, RAL7037	309050300

<sup>\*</sup> Requires A Yoke Mount

## **NOTHER ACCESSORIES**







**BLK-WG** 



BLK-VISO



H00K02

PN	Description	MPN Code
SFCB01	Safety Cable Kit, BLK & RDX SERIES, SS304	106060018
BLK-WG	Lens Wire guard. BLK SERIES, SS304	106060013
BLK-VISO	Visor, BLK SERIES, SS304, Power Coated Grey RAL7037	101040169
HOOK02	M10 Hook with 3/4" NPT(SUS316)	309050331
GLCO-03	Gland with 3ft cord	204020003
GLCO-10	Gland with 10ft cord	204020004

## **SLIP-FIT JUNCTION BOX**

The Junction Box is a multi-piece assembly featuring a copper-free, cast-aluminum housing, front cover, and cable gland. The design accommodates both stanchion installation and other mounting options. It is compatible with 2" (2 3/8" OD) and 1.5" (1.9" OD) poles, both NPT-threaded and non-threaded.

PC Cover

Photocell

#### **N** FEATURES

- Weather-resistant finish suitable for wet locations and marine environments
- WAGO 211 lever connectors (5-pole, UL/CSA, 20-10 AWG) for easy, hassle-free wiring
- Wiring access cover with captive screws and a rear hub featuring NPT 1/2" threads for daisy-chain wiring
- Optional C1D2 Photocell Sensor built-in
- Ambient temperature range: -45°C to +65°C (-49°F to 149°F)
- · Shock and vibration-resistant design

#### **♦ CERTIFACATIONS & RATINGS**

**UL844** 

UL1598

UL1598A

CSA C22.2 NO. 250.0

CSA C22.2 No. 137

Class I Division 2, Groups A, B, C, D

UL 1598 Wet Locations

UL 1598A Marine Outside Type (Salt Water)

NEMA 3R


IP66

IK10

Salt Spray 720 hrs (ISO 9227)

# **SLIP-FIT JUNCTION BOX**

#### **NSTALLATION EXAMPLE**



#### **ORDERING INFORMATION**

Part Number	Description	MPN Code
JB01	1.5" (1.9" OD) and 2"(2 3/8" OD) NPT-threaded Slip-Fit Junction box	309050379
JB02-P	1.5" (1.9" OD) and 2"(2 3/8" OD) NPT-threaded Slip-Fit Junction box + Sensor (120V)	309050380
JB03-P	1.5" (1.9" OD) and 2"(2 3/8" OD) NPT-threaded Slip-Fit Junction box + Sensor (208-277V)	309050381
JB04	1.5" (1.9" OD) and 2"(2 3/8" OD) Non-threaded Slip-Fit Junction box	309050382
JB05-P	1.5" (1.9" OD) and 2"(2 3/8" OD) Non-threaded Slip-Fit Junction box + Sensor (120V)	309050383
JB06-P	1.5" (1.9" OD) and 2"(2 3/8" OD) Non-threaded Slip-Fit Junction box + Sensor (208-277V)	309050384
JB013-A-01	BLK2 Custom Bracket Assembly	309050388
GLCO-03	3ft Cord (SOOW 14AWG*3, 105°C, 600V) with cable gland, for C1D2 and non-hazardous only	204020003

## REPLACEMENT PARTS (ORDERED SEPARATELY)

Part Number	Description	MPN Code
BLK2-80-100-277-Driver	Replacement Driver Kit for BLK2-80-100-277 Fixtures	303010020
BLK2-100-100-277-Driver	Replacement Driver Kit for BLK2-100-100-277 Fixtures	303010021
BLK2-120-100-277-Driver	Replacement Driver Kit for BLK2-120-100-277 Fixtures	303010022
BLK2-150-100-277-Driver	Replacement Driver Kit for BLK2-150-100-277 Fixtures	303010023
BLK2-80-347-480-Driver	Replacement Driver Kit for BLK2-80-347-480 Fixtures	303010024
BLK2-100-347-480-Driver	Replacement Driver Kit for BLK2-100-347-480 Fixtures	303010025
BLK2-120-347-480-Driver	Replacement Driver Kit for BLK2-120-347-480 Fixtures	303010026
BLK2-150-347-480-Driver	Replacement Driver Kit for BLK2-150-347-480 Fixtures	303010027

## **NUMEN TABLE**

PN	Wattage (W)	ССТ	Beam	Lens	Lumen Output (Lm)	Efficiency (Lm/W)
Voltage 100-277V AC						
BLK2-80-100-277-5K-120-H2-CG-GRY-YKE	80	5000K	120°	Clear Glass	12,320	151
BLK2-80-100-277-5K-60-H2-CG-GRY-YKE	80	5000K	60°	Clear Glass	11,180	136
BLK2-80-100-277-5K-25-H2-CG-GRY-YKE	80	5000K	25°	Clear Glass	11,472	139
BLK2-100-100-277-5K-120-H2-CG-GRY-YKE	100	5000K	120°	Clear Glass	14,162	148
BLK2-100-100-277-5K-60-H2-CG-GRY-YKE	100	5000K	60°	Clear Glass	12,799	132
BLK2-100-100-277-5K-25-H2-CG-GRY-YKE	100	5000K	25°	Clear Glass	13,275	136
BLK2-120-100-277-5K-120-H2-CG-GRY-YKE	120	5000K	120°	Clear Glass	17,680	146
BLK2-120-100-277-5K-60-H2-CG-GRY-YKE	120	5000K	60°	Clear Glass	16,497	132
BLK2-120-100-277-5K-25-H2-CG-GRY-YKE	120	5000K	25°	Clear Glass	16,949	135
BLK2-150-100-277-5K-120-H2-CG-GRY-YKE	150	5000K	120°	Clear Glass	21,227	147
BLK2-150-100-277-5K-60-H2-CG-GRY-YKE	150	5000K	60°	Clear Glass	18,695	128
BLK2-150-100-277-5K-25-H2-CG-GRY-YKE	150	5000K	25°	Clear Glass	19,393	132
	Vol	tage 347-	-480V AC			
BLK2-80-347-480-5K-120-H2-CG-GRY-YKE	80	5000K	120°	Clear Glass	11,951	152
BLK2-80-347-480-5K-60-H2-CG-GRY-YKE	80	5000K	60°	Clear Glass	10,946	138
BLK2-80-347-480-5K-25-H2-CG-GRY-YKE	80	5000K	25°	Clear Glass	11,186	141
BLK2-100-347-480-5K-120-H2-CG-GRY-YKE	100	5000K	120°	Clear Glass	14,736	152
BLK2-100-347-480-5K-60-H2-CG-GRY-YKE	100	5000K	60°	Clear Glass	13,323	135
BLK2-100-347-480-5K-25-H2-CG-GRY-YKE	100	5000K	25°	Clear Glass	13,843	140
BLK2-120-347-480-5K-120-H2-CG-GRY-YKE	120	5000K	120°	Clear Glass	18,122	153
BLK2-120-347-480-5K-60-H2-CG-GRY-YKE	120	5000K	60°	Clear Glass	16,184	135
BLK2-120-347-480-5K-25-H2-CG-GRY-YKE	120	5000K	25°	Clear Glass	16,575	138
BLK2-150-347-480-5K-120-H2-CG-GRY-YKE	150	5000K	120°	Clear Glass	21,640	150
BLK2-150-347-480-5K-60-H2-CG-GRY-YKE	150	5000K	60°	Clear Glass	19,234	131
BLK2-150-347-480-5K-25-H2-CG-GRY-YKE	150	5000K	25°	Clear Glass	19,792	135

For additional information, please contact your sales representative.

## **A DIRECT RETROFIT FROM HID TO LED**

The BLK series LED is easy to retrofit in the same configuration as your existing HID luminaires. For example, a 150-watt Block (BLK2-150) delivers virtually the same illumination as its equivalent 450 watt Metal Halide luminaire while providing 80% reduction in energy costs and up to 148,000 hours of continuous operation.

MODELS	Lumen Output (Lm)	MH Equivalent (W)	HPS Equivalent (W)
BLK2-80	12,320	250	310
BLK2-100	14,162	320	360
BLK2-120	17,680	400	400
BLK2-150	21,227	450	400

## THE RIGHT BEAM PATTERN FOR YOUR APPLICATION

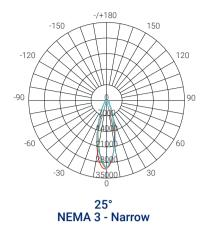
RSL optic package is engineered to deliver maximum footcandles efficiently where you need them, without wasted light or overspill.

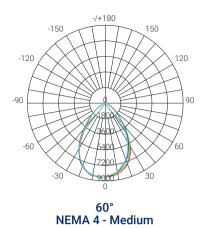
RSL offers complimentary lighting design services for our products using industry-leading AGI32 software, tailored for projects of all sizes in harsh and hazardous locations. We assist you in determining the number of fixtures needed, the types of lights to use, their optimal placement, and how to maximize energy savings—all within budget.

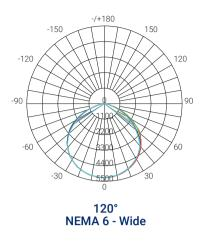
Simply fill out the form (https://dev.redskylighting.com/lighting-design) with a few key details, request a layout, and we'll bring your ideas to life within 2-5 business days.

Beam	NEMA/IESNA Type	Beam Description	Beam Projection Distance
30°	NEMA 3	Medium Narrow	
60°	NEMA 4	Medium	
90°	NEMA 5	Medium Wide	
120°	NEMA 6	Wide	<b>→</b>
T1	Туре І	Asymmetric distributions, well suited for narrow areas, such as Conveyor belts, Aisleways, Catwalks, Loading docks and Tunnels.	
T2	Type II	Asymmetric distributions, well suited for narrow areas, such as roadways, paths and driveways.	
Т3	Type III	Asymmetric distributions, well suited for site / area perimeters, wide roadways, and open areas.	
Т5	NEMA 7 Type V (Square)	Very Wide: symmetrical pattern with excellent uniformity for large, open areas.	

## **> PHOTOMETRIC**

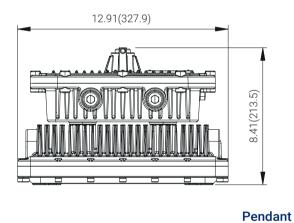


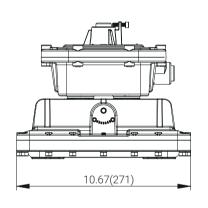


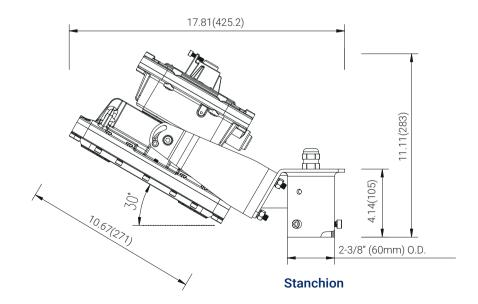


## **DIMENSIONS**

unit: in(mm)

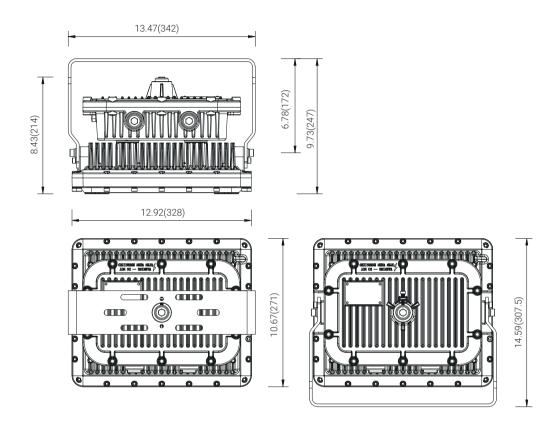




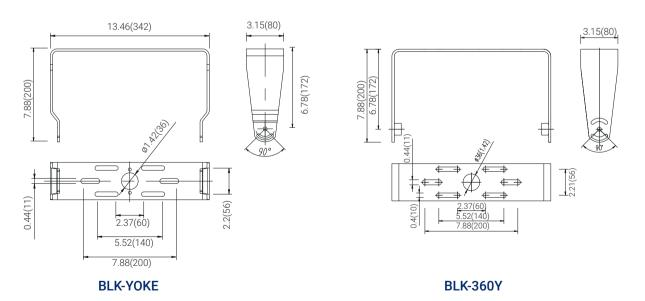




unit: in(mm)

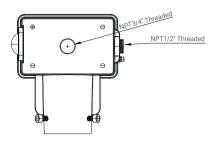


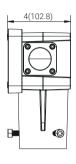
#### Yoke

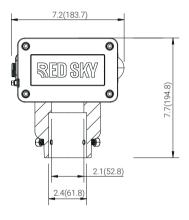


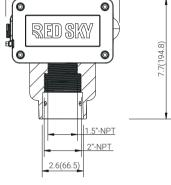


unit: in(mm)





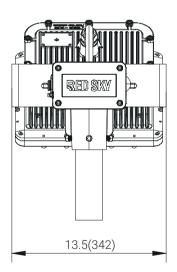


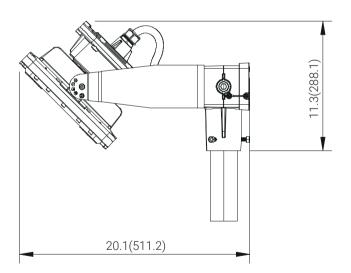


7.2(183.7)

Non-threaded Pole

NPT-threaded Pole





**Slip-fit Junction Box** 

## **NAME OF THE PROPERTY OF THE PARTY OF THE PA**

## **N** Atmosphere Groups

## **№** Temperature Classification

Substance	Hazard Class	Division Groups	Zone Groups	Max. Surface Temperatures	NEC®500 CEC®	NEC®500/IEC- Group II
Acetylene		Group A	IIC	450°C(842°F)	T1	T1
Hydrogen	Class I	Group B	IIC	300°C(572°F)	T2	11
Ethylene	Flammable	Group C	IIB	280°C(536°F)	T2A	
Propane	Gases	Group D	IIA	260°C(500°F)	T2B	T2
Methane	Guscs	·	IIA <sup>2</sup>	230°C(446°F)	T2C	12
		Group D		215°C(419°F)	T2D	
Combustible Metal Dusts	Class II	Group E <sup>1</sup>	IIIC <sup>3</sup>	200°C(392°F)	Т3	
Combustible Carbonaceous Dust	Combustible	Group F	IIIB <sup>3</sup>	180°C(256°F)	T3A	Т3
Combustible Dusts not in Group E or F (Flour, Grain, Wood, Plastics, Chemicals)	Dusts	Group G	IIIB <sup>3</sup>	165°C(329°F)	ТЗВ	13
, , , , , ,	Class III Fibers			160°C(320°F)	T3C	
Combustible Fibers and Flyings	and Flyings	Not Applicable	IIIA <sup>3</sup>	135°C(275°F)	T4	<b>T</b> 4
Note 1: Group E is applicable to Class II, Division 1 only.			120°C(248°F)	T4A	T4	
Note 2: Methane is a Group IIA Gas for non-mining applications.				100°C(212°F)	T5	T5
Note 3: Group IIIA, IIIB and IIIC have not be	Note 3: Group IIIA, IIIB and IIIC have not been adopted by the Canadian Electrical Code.				Т6	T6

## ◆ Classification of Divisions and Zones

Hazard Level	Division Scheme	Zone Scheme	Definitions
Continuous Hazard	Division 1	Zone 0 / Zone 20	A place in which an explosive atmosphere is continually present
Intermittent Hazard		Zone 1 / Zone 21	A place in which an explosive atmosphere is likely to occur in normal operation
Hazard Under Abnormal Conditions	Division 2	Zone 2 / Zone 22	A place in which an explosive atmosphere is not likely to occur in normal operation, but may occur for short periods

#### **№ IP Codes**

1st No.	Solid Objects
0	No protection
1	Objects greater than 50mm
2	Objects greater than 12.5mm
3	Objects greater than 2.5mm
4	Objects greater than 1mm
5	Dust protected
6	Dust proof
2nd No.	Liquids
0	No protection
1	Vertically dripping
2	Dripping up to 15°
3	Limited spraying
4	Splashing from all directions
5	Hosing jets from all directions
6	Strong hosing jets from all directions
7	Temporary immersion
8	Continuous immersion
9	Steam-jet cleaning

## **N** IK Ratings

IK Code	Level of Protection Achieved
IK00	Not protected
IK01	Protected against 0.14 joules impact
IK02	Protected against 0.2 joules impact
IK03	Protected against 0.35 joules impact
IK04	Protected against 0.5 joules impact
IK05	Protected against 0.7 joules impact
IK06	Protected against 1 joules impact
IK07	Protected against 2 joules impact
IK08	Protected against 5 joules impact
IK09	Protected against 10 joules impact
IK10	Protected against 20 joules impact

RED SKY LIGHTING LLC 9370 Pittsburgh Ave Rancho Cucamonga, CA 91730, USA 1(262) 456-5002 contact@redskylighting.com www.redskylighting.com

