
LINEAR SERIES

LED LIGHTING FOR HARSH AND HAZARDOUS AREAS AREA & LOWBAY



PIONEERING INDUSTRIAL ILLUMINATION FOR HARSH & HAZARDOUS CONDITIONS

- A leading manufacturer of premium LED lights for demanding work conditions
- Headquartered in California, products assembled in the USA
- Servicing global clients across 4 continents in metal processing, oil & gas, marine, manufacturing
- Renowned for quality, dependability, client care and uncompromising safety standards



WHY CHOOSE RED SKY

♦ SERIOUSLY SAFE LIGHTS

- · Rigorously tested in our professional labs
- · Surpassing industry certifications and safety protocols
- Crafted with highest grade components for maximum durability

NAME OF TAX DELIVERY

- · Majority of orders delivered within 14 days
- Same day shipping for products in stock
- · Real-time order tracking for full transparency

NOTICE SERVICES

- · Team of experts for seamless support
- Energy audit services, lighting simulation services
- · Hassle-free return policy and management

NOTION S SUSTAINABLE SOLUTIONS

- · High luminous efficacy LEDs for energy savings
- · Conscious product design
- · Recyclable materials for products and packaging



LINEAR SERIES



With its rugged copper-free aluminum construction, the Linear Series is rated for hazardous environments up to Class I Division 2, protecting against combustible dust, gases, and vapors. Featuring a maintenance-free design, the Linear Series ensures over 147,000 hours of reliable light output at temperatures up to 149°F (65°C), while its robust design and quality enable operation under temperatures as low as -40°F (-40°C).

With durable materials and first-in-class craftsmanship, it withstands extreme temperatures, vibration, water, and dust — ensuring long-lasting performance even in the most punishing industrial settings. Its dimmable 1-10V driver and high luminous efficacy of up to 150 lumens per watt help maximize energy savings without compromising illumination levels.

For easy installation, the Linear Series includes a built-in wiring compartment with three 3/4" NPT conduit entries and WAGO connectors. It also offers multiple mounting options for suspended, wall, or surface installations. An optional bracket allows for simple retrofits of existing fixtures.

Purpose-built for industrial use, the Linear Series is a purpose-built solution delivering durable, efficient linear lighting for demanding hazardous work environments. Red Sky Lighting backs the Linear Series with an industry-leading 10-year warranty and factory replacement. Choose the Linear Series for exceptional performance, advanced safety, and unmatched durability in hazardous industrial environments.



FEATURES



Rugged Construction

Built to withstand extreme temperatures, vibration, water and dust.
Copper-free aluminum body and frame for corrosion-resistant

Easy and Through Wiring

Built-in wiring compartment with three NPT ¾" entries and WAGO 221 lever connectors for easy wiring

t nd s

Multiple Mounting Options



► Long Fixture Life

L70 >147,000 Hours@149°F Maintenance-free and safe operation

RATINGS

Class I Division 2, Groups A, B, C, D Class II Division 1 Group E, F, G Class II Division 2, Groups F, G Class III Class I, Zone 2, Group IIC Zone 21, Group IIIC

Simultaneous Presence UL 1598 Wet Locations UL 1598A Marine Outside Type (Salt Water) IP66 IK08 Salt Spray 720 hrs (ISO 9227)

CERTIFICATIONS

UL844 UL1598 UL1598A CSA C22.2 NO. 250.0 CSA C22.2 No. 137 DLC (Pending) FCC Part 15, Subpart B

TECHNICAL PARAMETERS

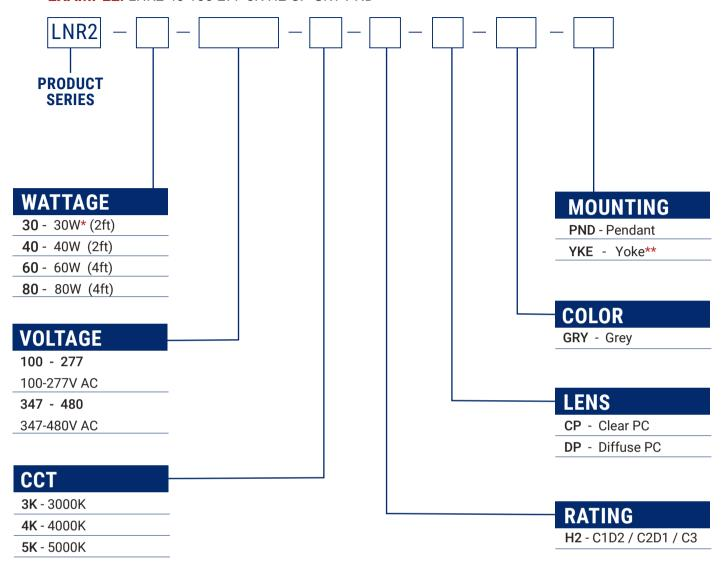
Specification	LNR2-30	LNR2-40	LNR2-60	LNR2-80
	Elec	trical Parameters		
Power	30W	40W	60W	80W
Rated Input Current(100V AC) Rated Input Current(277V AC) Rated Input Current(347V AC) Rated Input Current(480V AC)	0.277A 0.120A / /	0.370A 0.160A 0.128A 0.092A	0.555A 0.240A 0.192A 0.138A	0.740A 0.320A 0.256A 0.185A
Voltage/Frequency		100-277V AC, 347-48	0V AC 50/60Hz	
Power Factor		≥0.90		
THD		<20%		
L70		147,000 hrs@1	49°F	
Dimming*		0-10V, Range 1	10-100%	
Surge Protection(100-277Vac) Surge Protection(347-480Vac)	10KV /	10KV L\N-FG 4KV, L-N 2KV	6K\ 6K\	
Supply Wire		12-18AWG, Ra	ted 90°C	
Warranty		LEDs: 10 years, Dri	ver: 7 years	
	Opti	cal Parameters		
Lumen Output**	4,426Lm	5,795Lm	9,185Lm	12,026Lm
Lumen Efficacy**		150Lm/	W W	
Correlated Color Temperature (CCT)		3000K/4000k	K/5000K	
Color Rendering Index (CRI)		Ra>7	0	
	Mech	anical Parameters		
Housing Material		Copper-free (< 0	0.4%) aluminum	
Hardware		Stainless s	teel 316	
Lens Material		Polycarbo	onate	
Mounting Options		Pendant, Yoke, Chain, F	Pole, Stanchion	
Product Weight	11.0lbs/	5.0kg	14.68lbs/6	.66kg
Package Weight	13.1lbs/	6.0kg	16.78lbs/7	.66kg
Cable Entry	(3) 3/4" NPT			
Product Dimensions(L×W×H)	23.6×5.0×6.6in(600×127×168mm) 47.2×5.0×6.6in(1200×127×168mm)			
Package Dimensions(L×W×H)	26.4×5.9×7.9in(670×150×200mm) 50.4×6.3×8.3in(1280×160×210mm)			
	Enviro	nmental Parameter	S	
Ambient Operating Temperature	C1D2@-40°F	~ 149°F (-40°C ~ 65°C),	C2D1@-40°F ~ 122°F	(-40°C ~ 50°C)
T-Code Rating	T4A			
EPA wind rating (FT2)	1.463(Yoke), 1.	448(Stanchion)	1.972(Yoke), 1.9	57(Stanchion)

^{*} LNR2-40-347-480V Dimming Unavailable

^{**} Value calculated based on 5000K and Clear glass ,varies to differrent spec.

NORDERING INFORMATION

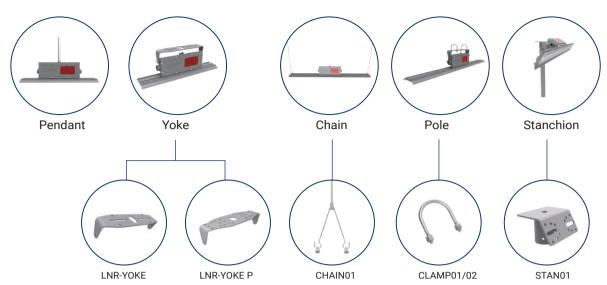
EXAMPLE: LNR2-40-100-277-5K-H2-CP-GRY-PND



^{*} unavailable in 347-480V AC

^{**} LNR-YOKE Pre-installed

MOUNTING ACCESSORIES



Mounting Method	PN	Description	MPN Code
Yoke	LNR-YOKE	Yoke Mount, LNR SERIES, SS304, Power Coated Grey RAL7037	309050042
foke	LNR-YOKE P*	Retrofit Yoke Mount, LNR SERIES, SS304, Power Coated Grey RAL7037	309050332
Chain	CHAIN01	Chain Hang Kit, LNR&LNT SERIES, SS304	309050071
Dine elemn	CLAMP01	Pipe Clamp Kit for Round pole Φ 1 7/8(48mm), SS304	309050047
Pipe clamp	CLAMP02	Pipe Clamp Kit for Round pole Φ 2 3/8(60mm), SS304	309050046
Stanchion	STAN01**	Slip-Fit Stanchion Mount Kit for Φ2" (2 3/8" OD) Poles Non-threaded, SUS304, powder coated, RAL7037	309050300

* Retrofit Bracket Compatibility Chart

For customers trying to retrofit an existing fixture, use the table below as a guide to select the best bracket to suit your need

Manufacturer	Part Number	Retrofit Yoke
Crouse Hinds	DP057MTK	√
Diolight	LTXW4	√
Dialight	LTXW4LP	√
AZZ™ Rig-A-Lite™	53050	√
Appleton	RMLSB	√

^{**} Requires A Yoke Mount

NOTHER ACCESSORIES



SFCB03

PN	Description	MPN Code
SFCB03	Safety Cable Kit, LNR SERIES, SS304	309050049
GLCO-03	3ft Cord (SOOW 14AWG*3, 105°C, 600V) with cable gland, for C1D2 and non-hazardous only	204020003
GLCO-10	10ft Cord (SOOW 14AWG*3, 105°C, 600V) with cable gland, for C1D2 and non-hazardous only	204020004

SLIP-FIT JUNCTION BOX

The Junction Box is a multi-piece assembly featuring a copper-free, cast-aluminum housing, front cover, and cable gland. The design accommodates both stanchion installation and other mounting options. It is compatible with 2" (2 3/8" OD) and 1.5" (1.9" OD) poles, both NPT-threaded and non-threaded.

PC Cover

Photocell

N FEATURES

- Weather-resistant finish suitable for wet locations and marine environments
- WAGO 211 lever connectors (5-pole, UL/CSA, 20-10 AWG) for easy, hassle-free wiring
- Wiring access cover with captive screws and a rear hub featuring NPT 1/2" threads for daisy-chain wiring
- Optional C1D2 Photocell Sensor built-in
- Ambient temperature range: -45°C to +65°C (-49°F to 149°F)
- · Shock and vibration-resistant design

♦ CERTIFACATIONS & RATINGS

UL844

UL1598

UL1598A

CSA C22.2 NO. 250.0

CSA C22.2 No. 137

Class I Division 2, Groups A, B, C, D

UL 1598 Wet Locations

UL 1598A Marine Outside Type (Salt Water)

NEMA 3R

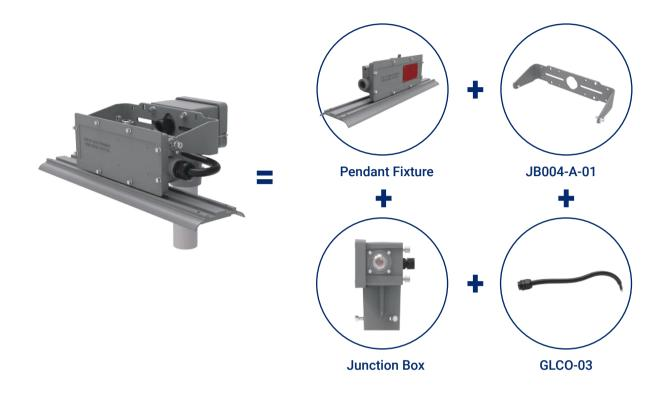
IP66

IK10

Salt Spray 720 hrs (ISO 9227)

SLIP-FIT JUNCTION BOX

NSTALLATION EXAMPLE



ORDERING INFORMATION

Part Number	Description	MPN Code
JB01	1.5" (1.9" OD) and 2"(2 3/8" OD) NPT-threaded Slip-Fit Junction box	309050379
JB02-P	1.5" (1.9" OD) and 2"(2 3/8" OD) NPT-threaded Slip-Fit Junction box + Sensor (120V)	309050380
JB03-P	1.5" (1.9" OD) and 2"(2 3/8" OD) NPT-threaded Slip-Fit Junction box + Sensor (208-277V)	309050381
JB04	1.5" (1.9" OD) and 2"(2 3/8" OD) Non-threaded Slip-Fit Junction box	309050382
JB05-P	1.5" (1.9" OD) and 2"(2 3/8" OD) Non-threaded Slip-Fit Junction box + Sensor (120V)	309050383
JB06-P	1.5" (1.9" OD) and 2"(2 3/8" OD) Non-threaded Slip-Fit Junction box + Sensor (208-277V)	309050384
JB004-A-01	LNR2 Custom Bracket Assembly	309050389
GLCO-03	3ft Cord (SOOW 14AWG*3, 105°C, 600V) with cable gland, for C1D2 and non-hazardous only	204020003

REPLACEMENT PARTS (ORDERED SEPARATELY)

Part Number	Description	MPN Code
LNR2-30-100-277-Driver	Replacement Driver Kit for LNR2-30-100-277 Fixtures	303010042
LNR2-40-100-277-Driver	Replacement Driver Kit for LNR2-40-100-277 Fixtures	303010043
LNR2-60-100-277-Driver	Replacement Driver Kit for LNR2-60-100-277 Fixtures	303010044
LNR2-80-100-277-Driver	Replacement Driver Kit for LNR2-80-100-277 Fixtures	303010045
LNR2-40-347-480-Driver	Replacement Driver Kit for LNR2-40-347-480 Fixtures	303010046
LNR2-60-347-480-Driver	Replacement Driver Kit for LNR2-60-347-480 Fixtures	303010047
LNR2-80-347-480-Driver	Replacement Driver Kit for LNR2-80-347-480 Fixtures	303010048
LNR2-CP	Replacement Clear PC Lens for LNR2 Fixtures, order 1 for 30/40W, 2 for 60/80W Fixtures	303030012
LNR2-DP	Replacement Diffuse PC Lens for LNR2 Fixtures, order 1 for 30/40W, 2 for 60/80W Fixtures	303030013

NUMEN TABLE

PN	Wattage (W)	ССТ	Beam	Lens	Lumen Output (Lm)	Efficiency (Lm/W)		
	Voltage 100-277V AC							
LNR2-30-100-277-5K-110-H2-CP-GRY-YKE	30	5000K	110°	Clear PC	4,426	152		
LNR2-30-100-277-5K-110-H2-DP-GRY-YKE	30	5000K	110°	Diffuse PC	3,949	136		
LNR2-40-100-277-5K-110-H2-CP-GRY-YKE	40	5000K	110°	Clear PC	5,795	151		
LNR2-40-100-277-5K-110-H2-DP-GRY-YKE	40	5000K	110°	Diffuse PC	5,171	135		
LNR2-60-100-277-5K-110-H2-CP-GRY-YKE	60	5000K	110°	Clear PC	9,185	158		
LNR2-60-100-277-5K-110-H2-DP-GRY-YKE	60	5000K	110°	Diffuse PC	8,256	143		
LNR2-80-100-277-5K-110-H2-CP-GRY-YKE	80	5000K	110°	Clear PC	12,026	155		
LNR2-80-100-277-5K-110-H2-DP-GRY-YKE	80	5000K	110°	Diffuse PC	10,785	139		
	V	oltage 34	17-480V A	C				
LNR2-40-347-480-5K-110-H2-CP-GRY-YKE	40	5000K	110°	Clear PC	5,902	153		
LNR2-40-347-480-5K-110-H2-DP-GRY-YKE	40	5000K	110°	Diffuse PC	5,372	139		
LNR2-60-347-480-5K-110-H2-CP-GRY-YKE	60	5000K	110°	Clear PC	9,597	157		
LNR2-60-347-480-5K-110-H2-DP-GRY-YKE	60	5000K	110°	Diffuse PC	8,621	141		
LNR2-80-347-480-5K-110-H2-CP-GRY-YKE	80	5000K	110°	Clear PC	12,182	157		
LNR2-80-347-480-5K-110-H2-DP-GRY-YKE	80	5000K	110°	Diffuse PC	10,993	142		

For additional information, please contact your sales representative.

A DIRECT RETROFIT FROM HID TO LED

The LNR series LED is easy to retrofit in the same configuration as your existing HID luminaires. For example, a 80-watt Linear (LNR2-80) delivers virtually the same illumination as its equivalent 250 watt Metal Halide luminaire while providing 80% reduction in energy costs and up to 147,000 hours of continuous operation.

MODELS	Lumen Output (Lm)	MH Equivalent (W)	HPS Equivalent (W)
LNR2-20	4,426	100	100
LNR2-40	5,795	150	150
LNR2-60	9,185	200	250
LNR2-80	12,026	250	310

THE RIGHT BEAM PATTERN FOR YOUR APPLICATION

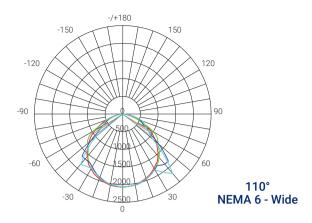
RSL optic package is engineered to deliver maximum footcandles efficiently where you need them, without wasted light or overspill.

RSL offers complimentary lighting design services for our products using industry-leading AGI32 software, tailored for projects of all sizes in harsh and hazardous locations. We assist you in determining the number of fixtures needed, the types of lights to use, their optimal placement, and how to maximize energy savings—all within budget.

Simply fill out the form (https://dev.redskylighting.com/lighting-design) with a few key details, request a layout, and we'll bring your ideas to life within 2-5 business days.

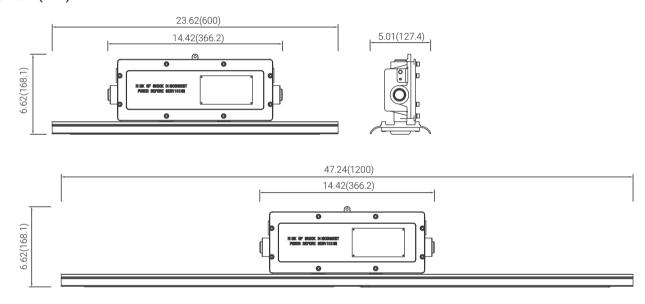
Beam	NEMA/IESNA Type	Beam Description	Beam Projection Distance
30°	NEMA 3	Medium Narrow	
60°	NEMA 4	Medium	
90°	NEMA 5	Medium Wide	
120°	NEMA 6	Wide	→
T1	Туре І	Asymmetric distributions, well suited for narrow areas, such as Conveyor belts, Aisleways, Catwalks, Loading docks and Tunnels.	•••
T2	Type II	Asymmetric distributions, well suited for narrow areas, such as roadways, paths and driveways.	0
Т3	Type III	Asymmetric distributions, well suited for site / area perimeters, wide roadways, and open areas.	
Т5	NEMA 7 Type V (Square)	Very Wide: symmetrical pattern with excellent uniformity for large, open areas.	

NPHOTOMETRIC

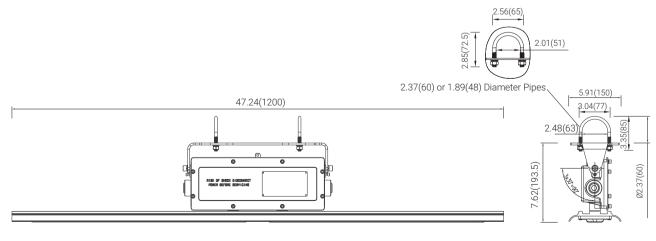


DIMENSIONS

unit: in(mm)

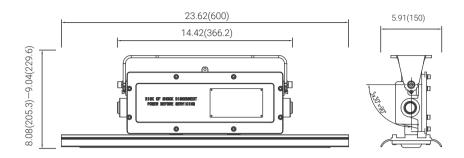


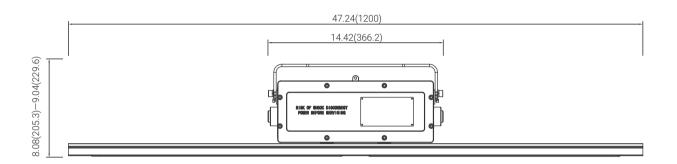
Pendant



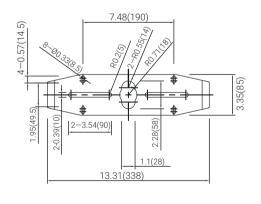


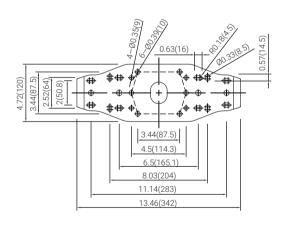
unit: in(mm)





Yoke

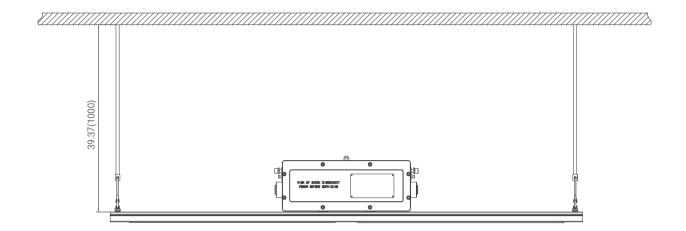




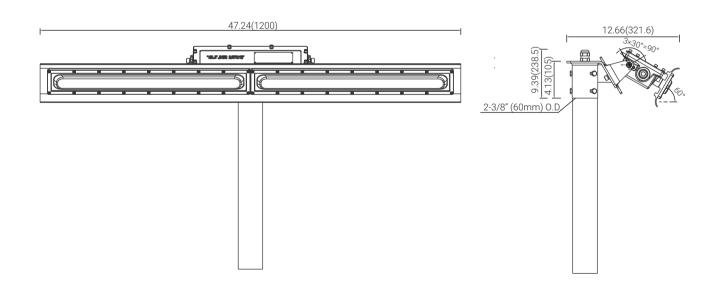
LNR-YOKE P



unit: in(mm)



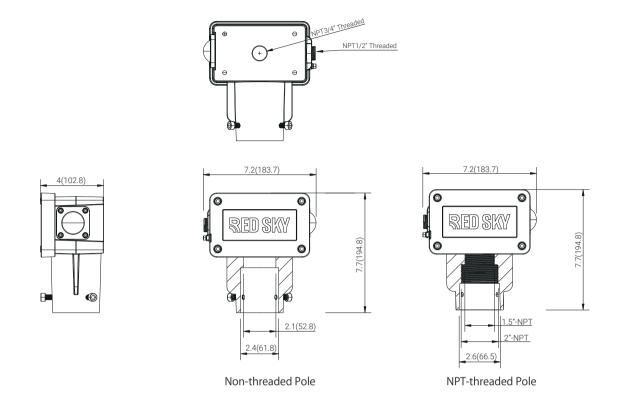
Chain

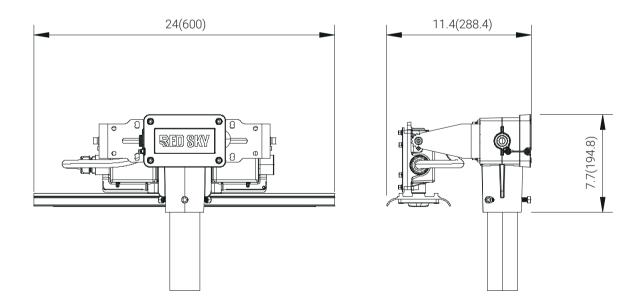


Stanchion



unit: in(mm)





Slip-fit Junction Box

NAZARDOUS LOCATION LIGHTING BASICS

N Atmosphere Groups

№ Temperature Classification

Substance	Hazard Class	Division Groups	Zone Groups	Max. Surface Temperatures	NEC®500 CEC®	NEC®500/IEC- Group II
Acetylene		Group A	IIC	450°C(842°F)	T1	T1
Hydrogen	Class I	Group B	IIC	300°C(572°F)	T2	11
Ethylene	Flammable	Group C	IIB	280°C(536°F)	T2A	
Propane	Gases	Group D	IIA	260°C(500°F)	T2B	T2
Methane		Group D	IIA ²	230°C(446°F)	T2C	12
			IIIC ³	215°C(419°F)	T2D	
Combustible Metal Dusts	Class II	Group E ¹		200°C(392°F)	Т3	
Combustible Carbonaceous Dust	Combustible	Group F	IIIB ³	180°C(256°F)	T3A	то.
Combustible Dusts not in Group E or F (Flour, Grain, Wood, Plastics, Chemicals)	Dusts	Group G	IIIB ³	165°C(329°F)	ТЗВ	T3
(11,11 , 111, 111, 111, 111, 111, 111,	Class III Fibers			160°C(320°F)	T3C	
Combustible Fibers and Flyings	and Flyings	Not Applicable	IIIA ³	135°C(275°F)	T4	Τ.4
Note 1: Group E is applicable to Class II, D	ivision 1 only.			120°C(248°F)	T4A	T4
Note 2: Methane is a Group IIA Gas for no	n-mining application	S.		100°C(212°F)	T5	T5
Note 3: Group IIIA, IIIB and IIIC have not be	en adopted by the C	anadian Electrical	Code.	85°C(185°F)	Т6	T6

Classification of Divisions and Zones

Hazard Level	Division Scheme	Zone Scheme	Definitions
Continuous Hazard	Division 1	Zone 0 / Zone 20	A place in which an explosive atmosphere is continually present
Intermittent Hazard		Zone 1 / Zone 21	A place in which an explosive atmosphere is likely to occur in normal operation
Hazard Under Abnormal Conditions	Division 2	Zone 2 / Zone 22	A place in which an explosive atmosphere is not likely to occur in normal operation, but may occur for short periods

№ IP Codes

■ IK Ratings

1st No.	Solid Objects	IK Code	Level of Protection Achiev
0	No protection	iit oode	zever of Froteodion Admer
1	Objects greater than 50mm	IK00	Not protected
2	Objects greater than 12.5mm	IK01	Protected against 0.14 joules im
3	Objects greater than 2.5mm	11.01	Trotected against 0.14 joules in
4	Objects greater than 1mm	IK02	Protected against 0.2 joules imp
5	Dust protected	IK03	Protected against 0.35 joules im
6	Dust proof		
2nd No.	Liquids	IK04	Protected against 0.5 joules imp
0	No protection	IK05	Protected against 0.7 joules imp
1	Vertically dripping	IK06	Duran and a main and it and a finance
2	Dripping up to 15°	IKUU	Protected against 1 joules impa
3	Limited spraying	IK07	Protected against 2 joules impa
4	Splashing from all directions	IK08	Dratastad against Figures impa
5	Hosing jets from all directions	INUO	Protected against 5 joules impa
6	Strong hosing jets from all directions	IK09	Protected against 10 joules impa
7	Temporary immersion	IK10	Dratastad against 20 jaulas impe
8	Continuous immersion	IKIU	Protected against 20 joules impa
9	Steam-jet cleaning		

RED SKY LIGHTING LLC 9370 Pittsburgh Ave Rancho Cucamonga, CA 91730, USA 1(262) 456-5002 contact@redskylighting.com www.redskylighting.com

