BLOCK SERIES C1

HAZARDOUS LOCATION LED LUMINAIRE




PIONEERING INDUSTRIAL ILLUMINATION FOR HARSH & HAZARDOUS CONDITIONS

A leading manufacturer of premium LED lights for demanding work conditions

Headquartered in California, products assembled in the USA

Servicing global clients across 4 continents in metal processing, oil & gas, marine, manufacturing

Renowned for quality, dependability, client care and uncompromising safety standards



WHY CHOOSE RED SKY

SERIOUSLY SAFE LIGHTS

- Rigorously tested in our professional labs
- · Surpassing industry certifications and safety protocols
- Crafted with highest grade components for maximum durability

♠ FAST DELIVERY

- · Majority of orders delivered within 14 days
- Same day shipping for products in stock
- · Real-time order tracking for full transparency

NOTITIES TOP-NOTCH SERVICES

- · Team of experts for seamless support
- Energy audit services, lighting simulation services
- · Hassle-free return policy and management

N SUSTAINABLE SOLUTIONS

- · High luminous efficacy LEDs for energy savings
- · Conscious product design
- · Recyclable materials for products and packaging



TEATURES



♠ Excellent Heat Dissipation

Self-contained LED and Driver compartment with external air-flow fins provide exceptional heat dissipation to ensure long lifespan



■ Easy and Through Wiring

Built-in wiring compartment with two NPT ¾" entries and A quick-access WAGO 5-pole lever connector that allows for easy wire-in / wire-out connection. (1mm²-4mm²)



RATINGS

Zone 1&2

Zone 21&22

IP66

IK09

Salt Spray 720 hrs (ISO 9227)

CERTIFICATIONS

IECEx

Ex db IIB T6 Gb

Ex tb IIIC T85°C Db

UKEX

II 2G Ex db IIB T6 Gb

II 2D Ex tb IIIC T85°C Db

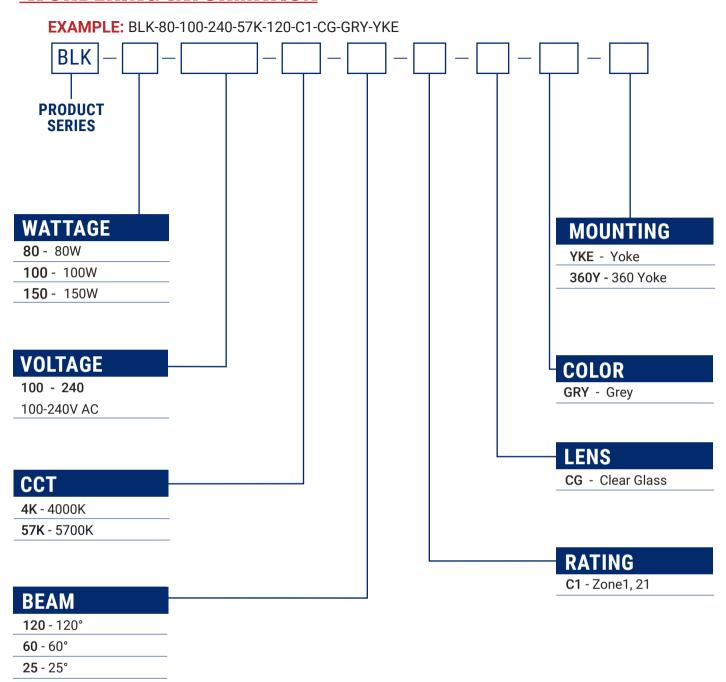
CE EMC/LVD **UKCA** (Pending)

TECHNICAL PARAMETERS

Specification	BLK-C1-80	BLK-C1-100	BLK-C1-150			
Electrical Parameters						
Power	80W 100W 150V					
Rated Input Current (220V AC)	0.404A	0.505A	0.758A			
Voltage/Frequency		100-240V AC, 50/60Hz				
Power Factor	≥0.90					
THD		<20%				
L70		420,000 hrs@50°C				
Surge Protection		L/N-FG 4KV, L-N 2KV				
Supply Wire		1mm²-4mm², Rated 90°C				
Warranty		5 Years				
	Optical Par	ameters				
Lumen Output*	10,288Lm	12,274Lm	18,646Lm			
Lumen Efficacy*	130Lm/W					
Available Beam Angle	25° / 60° / 120°					
Correlated Color Temperature (CCT)	4000K/5700K					
Color Rendering Index (CRI)	Ra>70					
Mechanical Parameters						
Housing Material	Marine Grade Aluminium					
Hardware	Stainless steel 316					
Lens Material		Tempered Glass				
Mounting Options		Yoke, Stanchion				
Product Weight	33.5lbs/15.2kg	33.7lbs/15.3kg	34.2lbs/15.5kg			
Package Weight	37.9lbs/17.2kg	38.1lbs/17.3kg	38.6lbs/17.5kg			
Cable Entry	(2) 3/4" NPT					
Product Dimensions(L×W×H)	12.9×10.7×6.9in (328×271×176mm)					
Package Dimensions(L×W×H)	15×14.2×10.2in (380×360×260mm)					
	Environmental	Parameters				
Ambient Operating Temperature		-25°C ~ +50°C				
T-Code Rating	Gas - T6, Dust - 85°C					
EPA wind rating (FT2/m2)	1.715/0.160 (Yoke), 1.735/0.161 (Stanchion)					

^{*} value calculated based on 5700K and clear glass ,varies to differrent spec.

NORDERING INFORMATION



MOUNTING ACCESSORIES



Mounting Method	PN	Description	MPN Code
Yoke	BLK-YOKE	Yoke Mount BLK SERIES, SS304. Power Coated Grey RAL7037	309050055
TORE	BLK-360Y	360" rotation Yoke Mount. BLK SERIES. SS304. Power Coated Grey RAL7037	201010115
Stanchion	STAN01*	Slip-Fit Stanchion Mount Kit. BLK SERIES. SS304. Power Coated Grey RAL7037	309050300
	SFCB01	Safety Cable Kit, BLK & RDX SERIES, SS304	106060018

^{*} Requires A Yoke Mount

REPLACEMENT PARTS (ORDERED SEPARATELY)

Part Number	Description	MPN Code
BLK-C1-80-Driver	Replacement Driver Kit for BLK-C1-80 Fixtures	303010075
BLK-C1-100-Driver	Replacement Driver Kit for BLK-C1-100 Fixtures	303010076
BLK-C1-150-Driver	Replacement Driver Kit for BLK-C1-150 Fixtures	303010077

TUMEN TABLE

Part Number	Wattage (W)	ССТ	Beam	Lens	Lumen Output (Lm)	Efficiency (Lm/W)
	Vol	tage 100-	240V AC			
BLK-80-100-240-57K-120-C1-CG-GRY-YKE	80	5700K	120	Clear Glass	10,288	124
BLK-80-100-240-57K-60-C1-CG-GRY-YKE	80	5700K	60	Clear Glass	10,386	127
BLK-80-100-240-57K-25-C1-CG-GRY-YKE	80	5700K	25	Clear Glass	10,693	130
BLK-100-100-240-57K-120-C1-CG-GRY-YKE	100	5700K	120	Clear Glass	12,274	124
BLK-100-100-240-57K-60-C1-CG-GRY-YKE	100	5700K	60	Clear Glass	12,679	129
BLK-100-100-240-57K-25-C1-CG-GRY-YKE	100	5700K	25	Clear Glass	13,144	133
BLK-150-100-240-57K-120-C1-CG-GRY-YKE	150	5700K	120	Clear Glass	18,646	122
BLK-150-100-240-57K-60-C1-CG-GRY-YKE	150	5700K	60	Clear Glass	19,070	125
BLK-150-100-240-57K-25-C1-CG-GRY-YKE	150	5700K	25	Clear Glass	19,894	131

For additional information, please contact your sales representative.

A DIRECT RETROFIT FROM HID TO LED

The BLK C1 series LED is easy to retrofit in the same configuration as your existing HID luminaires. For example, a 150-watt Block (BLK-150-C1) delivers virtually the same illumination as its equivalent 400 watt MH luminaire while providing 75% reduction in energy costs and up to 140,000 hours of continuous operation.

MODELS	LS Lumen Output (Lm) MH Equivalent (W)		HPS Equivalent (W)
BLK-80-C1	10,288	250	310
BLK-100-C1	12,274	250	310
BLK-150-C1	18,646	400	400

THE RIGHT BEAM PATTERN FOR YOUR APPLICATION

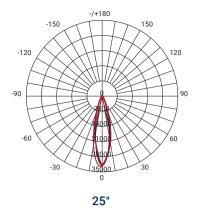
RSL optic package is engineered to deliver maximum footcandles efficiently where you need them, without wasted light or overspill.

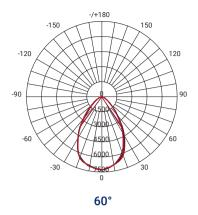
RSL offers complimentary lighting design services for our products using industry-leading AGI32 software, tailored for projects of all sizes in harsh and hazardous locations. We assist you in determining the number of fixtures needed, the types of lights to use, their optimal placement, and how to maximize energy savings—all within budget.

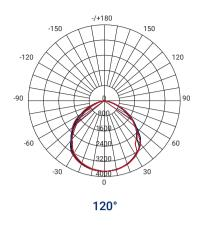
Simply fill out the form (https://dev.redskylighting.com/lighting-design) with a few key details, request a layout, and we'll bring your ideas to life within 2-5 business days.

Beam	NEMA/IESNA Type	Beam Description	Beam Projection Distance
30°	NEMA 3	Medium Narrow	
60°	NEMA 4	Medium	
90°	NEMA 5	Medium Wide	
120°	NEMA 6	Wide	→
T1	Туре І	Asymmetric distributions, well suited for narrow areas, such as Conveyor belts, Aisleways, Catwalks, Loading docks and Tunnels.	•
T2	Type II	Asymmetric distributions, well suited for narrow areas, such as roadways, paths and driveways.	
Т3	Type III	Asymmetric distributions, well suited for site / area perimeters, wide roadways, and open areas.	
Т5	NEMA 7 Type V (Square)	Very Wide: symmetrical pattern with excellent uniformity for large, open areas.	

NPHOTOMETRIC

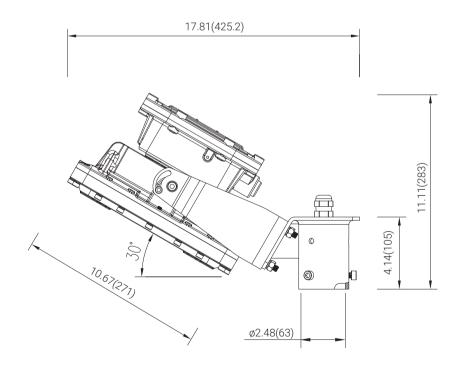






DIMENSIONS

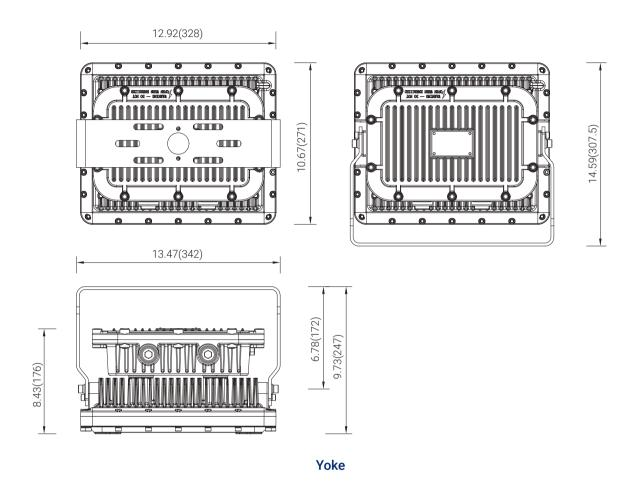
unit: in(mm)

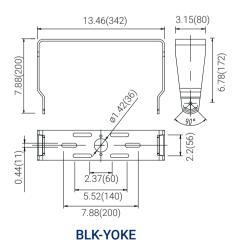


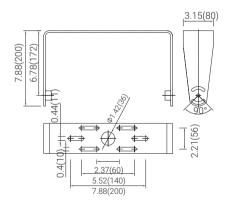
Stanchion



unit: in(mm)







YOKE-360Y

NAME OF THE PROPERTY OF THE PARTY OF THE PA

N Atmosphere Groups

№ Temperature Classification

Substance	Hazard Class	Division Groups	Zone Groups	Max. Surface Temperatures	NEC®500 CEC®	NEC®500/IEC Group II
Acetylene		Group A	IIC	450°C(842°F)	T1	T1
Hydrogen	Class I	Group B	IIC	300°C(572°F)	T2	11
Ethylene	Flammable	Group C	IIB	280°C(536°F)	T2A	
Propane	Gases	Group D	IIA	260°C(500°F)	T2B	T2
·	-	·	IIA ²	230°C(446°F)	T2C	12
Methane		Group D		215°C(419°F)	T2D	
Combustible Metal Dusts	Class II	Group E ¹	IIIC ₃	200°C(392°F)	Т3	
Combustible Carbonaceous Dust	Combustible	Group F	IIIB ³	180°C(256°F)	ТЗА	TO
Combustible Dusts not in Group E or F (Flour, Grain, Wood, Plastics, Chemicals)	Dusts	Group G	IIIB ³	165°C(329°F)	ТЗВ	T3
, , , , , ,	Class III Fibers			160°C(320°F)	T3C	
Combustible Fibers and Flyings	and Flyings	Not Applicable	IIIA ³	135°C(275°F)	T4	
Note 1: Group E is applicable to Class II, Division 1 only.			120°C(248°F)	T4A	T4	
Note 2: Methane is a Group IIA Gas for no	Note 2: Methane is a Group IIA Gas for non-mining applications.			100°C(212°F)	T5	T5
Note 3: Group IIIA, IIIB and IIIC have not be	Note 3: Group IIIA, IIIB and IIIC have not been adopted by the Canadian Electrical Code.				T6	T6

Classification of Divisions and Zones

Hazard Level	Division Scheme	Zone Scheme	Definitions
Continuous Hazard	Division 1	Zone 0 / Zone 20	A place in which an explosive atmosphere is continually present
Intermittent Hazard		Zone 1 / Zone 21	A place in which an explosive atmosphere is likely to occur in normal operation
Hazard Under Abnormal Conditions	Division 2	Zone 2 / Zone 22	A place in which an explosive atmosphere is not likely to occur in normal operation, but may occur for short periods

№ IP Codes

1st No.	Solid Objects
0	No protection
1	Objects greater than 50mm
2	Objects greater than 12.5mm
3	Objects greater than 2.5mm
4	Objects greater than 1mm
5	Dust protected
6	Dust proof
2nd No.	Liquids
0	No protection
1	Vertically dripping
2	Dripping up to 15°
3	Limited spraying
4	Splashing from all directions
5	Hosing jets from all directions
6	Strong hosing jets from all directions
7	Temporary immersion
8	Continuous immersion
9	Steam-jet cleaning

■ IK Ratings

IK Code	Level of Protection Achieved
IK00	Not protected
IK01	Protected against 0.14 joules impact
IK02	Protected against 0.2 joules impact
IK03	Protected against 0.35 joules impact
IK04	Protected against 0.5 joules impact
IK05	Protected against 0.7 joules impact
IK06	Protected against 1 joules impact
IK07	Protected against 2 joules impact
IK08	Protected against 5 joules impact
IK09	Protected against 10 joules impact
IK10	Protected against 20 joules impact



1(262) 456-5002

contact@redskylighting.com www.redskylighting.com **RED SKY LIGHTING LLC**

9370 Pittsburgh Ave Rancho Cucamonga, CA 91730, USA

Disclaimer

The product information provided is, to the best of Red Sky Lighting's knowledge, accurate as of the date of publication. However, purchasers and end-users of Red Sky Lighting's products should refer to the documentation available on www.redskylighting.com for the most up-to-date and controlling product specifications, installation manuals, sales terms and conditions, and warranty terms. To the extent any contract is formed for the sale of Red Sky Lighting's products, whether directly with Red Sky Lighting or through any third party, the versions of such documentation posted on www.redskylighting.com as of the date of sale shall govern and prevail over any inconsistent information that may be provided elsewhere. In the event of a conflict between the information contained in this document and that available on www.redskylighting.com, the website documentation shall control.