BLOCK SERIES X1

HAZARDOUS LOCATION LED LUMINAIRE




PIONEERING INDUSTRIAL ILLUMINATION FOR HARSH & HAZARDOUS CONDITIONS

A leading manufacturer of premium LED lights for demanding work conditions

Headquartered in California, products assembled in the USA

Servicing global clients across 4 continents in metal processing, oil & gas, marine, manufacturing

Renowned for quality, dependability, client care and uncompromising safety standards



WHY CHOOSE RED SKY

N SERIOUSLY SAFE LIGHTS

- · Rigorously tested in our professional labs
- · Surpassing industry certifications and safety protocols
- · Crafted with highest grade components for maximum durability

NAME OF TAX DELIVERY

- · Majority of orders delivered within 14 days
- · Same day shipping for products in stock
- · Real-time order tracking for full transparency

NOTITIES ■ TOP-NOTCH SERVICES

- · Team of experts for seamless support
- · Energy audit services, lighting simulation services
- · Hassle-free return policy and management

SUSTAINABLE SOLUTIONS

- · High luminous efficacy LEDs for energy savings
- · Conscious product design
- · Recyclable materials for products and packaging



FEATURES



Excellent Heat Dissipation

Self-contained LED and Driver compartment with external air-flow fins provide exceptional heat dissipation to ensure long lifespan



Easy and Through Wiring

Built-in wiring compartment with NPT 3/4" entries and A quick-access WAGO 5-pole lever connector that allows for easy connection. (1mm²-4mm²)



RATINGS

Zone 1&2 Zone 21&22 IP66 IK08 Salt Spray 720 hrs (ISO 9227)

CERTIFICATIONS

ATEX

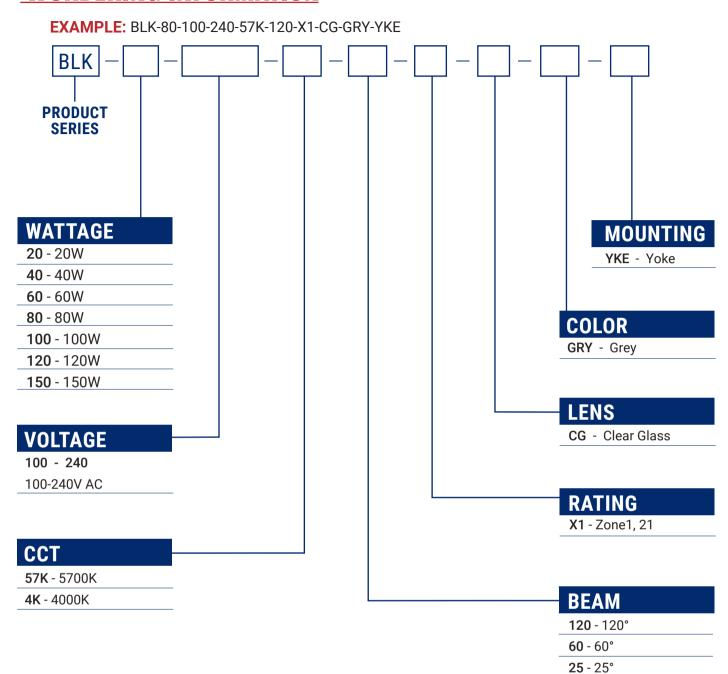
II 2G Ex d IIB T5 Gb
II 2D Ex tb IIIC (T 95°C Max) Db, IP 66
CE LVD/EMC

↑ TECHNICAL PARAMETERS

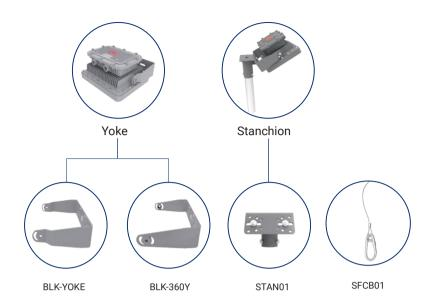
Specification	BLK-X1-20	BLK-X1-40	BLK-X1-60	BLK-X1-80	BLK-X1-100	BLK-X1-120	BLK-X1-150
	Electrical Parameters						
Power	20W	40W	60W	80W	100W	120W	150W
Rated Input Current (220V AC)	0.101A	0.202A	0.303A	0.404A	0.505A	0.606A	0.758A
Voltage/Frequency		100-240V AC, 50/60Hz					
Power Factor		≥0.90					
THD				<20%			
L70	440	,000 hrs@50°	С		450,000 h	rs@50°C	
Surge Protection	L/N-	FG 2KV, L-N 1	KV		L/N-FG 4k	KV, L-N 2KV	
Supply Wire			1mm²-4ı	mm², Rated	90°C		
Warranty				5 Years			
		Optical	Paramete	rs			
Lumen Output*	2,399Lm	4,260Lm	5,944Lm	8,815Lm	10,733Lm	15,807Lm	18,863Lm
Lumen Efficacy*		120Lm/W 130Lm/W					
Available Beam Angle	25° / 60° / 120°						
Correlated Color Temperature (CCT)		4000K/5700K					
Color Rendering Index (CRI)				Ra>70			
	Mechanical Parameters						
Housing Material			Marin	e Grade Alum	inium		
Hardware			St	ainless steel	316		
Lens Material			Т	empered Glas	ss		
Mounting Options			Υ	oke, Stanchio	on		
Product Weight		10.1lbs/4.6kg	l		33.3lbs	s/15.1kg	
Package Weight		12.2lbs/5.6kg	J		35.4lbs	s/16.1kg	
Cable Entry		(1) 3/4" NPT (2) 3/4" NPT					
Product Dimensions(L×W×H)	9.6×8×5.6in (243×203×141mm) 13.2×11×6.6in (336×279×168mm)		nm)				
Package Dimensions(L×W×H)	15×14.2×10.2in (380×360×260mm) 16.1×14.6×9.1in (410×370×230mm)		mm)				
		Environme	ntal Param	eters			
Ambient Operating Temperature	perature -30°C ~ +50°C						
T-Code Ratin	Gas - T5, Dust - 95°C						
EPA wind rating (FT2/m2)	0.968/0.090 (Yoke), 0.988/0.092 (Stanchion) 1.715/0.160 (Yoke), 1.735/0.161 (Stanchion)						

^{*} Value calculated based on 5700K and clear glass ,varies to differrent spec.

NORDERING INFORMATION



MOUNTING ACCESSORIES



Mounting Method	PN	Description	MPN Code
Yoke	BLK-YOKE	Yoke Mount BLK SERIES, SS304. Power Coated Grey RAL7037	309050055
foke	BLK-360Y	360" rotation Yoke Mount. BLK SERIES. SS304. Power Coated Grey RAL7037	201010115
Stanchion	STAN01*	Slip-Fit Stanchion Mount Kit. BLK SERIES. SS304. Power Coated Grey RAL7037	309050300
	SFCB01	Safety Cable Kit, BLK & RDX SERIES, SS304	106060018

^{*} Requires A Yoke Mount

REPLACEMENT PARTS (ORDERED SEPARATELY)

Part Number	Description	MPN Code
BLK-X1-20-Driver	Replacement Driver Kit for BLK-X1-20 Fixtures	303010078
BLK-X1-40-Driver	Replacement Driver Kit for BLK-X1-40 Fixtures	303010079
BLK-X1-60-Driver	Replacement Driver Kit for BLK-X1-60 Fixtures	303010080
BLK-X1-80-Driver	Replacement Driver Kit for BLK-X1-80 Fixtures	303010081
BLK-X1-100-Driver	Replacement Driver Kit for BLK-X1-100 Fixtures	303010082
BLK-X1-120-Driver	Replacement Driver Kit for BLK-X1-120 Fixtures	303010083
BLK-X1-150-Driver	Replacement Driver Kit for BLK-X1-150 Fixtures	303010084
CG009-A-01	Replacement Clear Glass Lens for BLK X1 20W-60W	303030024
CG009-B-01	Replacement Clear Glass Lens for BLK X1 80W-150W	303030025

NUMEN TABLE

Part Number	Wattage (W)	ССТ	Beam	Lens	Lumen Output (Lm)	Efficiency (Lm/W)
	Vol	tage 100-	240VAC			·
BLK-20-100-240-57K-120-X1-CG-GRY-YKE	20	5700K	120°	Clear Glass	2,399	116
BLK-40-100-240-57K-120-X1-CG-GRY-YKE	40	5700K	120°	Clear Glass	4,260	106
BLK-60-100-240-57K-120-X1-CG-GRY-YKE	60	5700K	120°	Clear Glass	5,944	101
BLK-80-100-240-57K-120-X1-CG-GRY-YKE	80	5700K	120°	Clear Glass	8,815	110
BLK-100-100-240-57K-120-X1-CG-GRY-YKE	100	5700K	120°	Clear Glass	10,733	107
BLK-120-100-240-57K-120-X1-CG-GRY-YKE	120	5700K	120°	Clear Glass	15,807	128
BLK-150-100-240-57K-120-X1-CG-GRY-YKE	150	5700K	120°	Clear Glass	18,863	123

For additional information, please contact your sales representative.

A DIRECT RETROFIT FROM HID TO LED

The BLK X1 series LED is easy to retrofit in the same configuration as your existing HID luminaires. For example, a 150-watt Block (BLK-150-X1) delivers virtually the same illumination as its equivalent 400 watt MH luminaire while providing 75% reduction in energy costs and up to 140,000 hours of continuous operation.

MODELS	Lumen Output (Lm)	MH Equivalent (W)	HPS Equivalent (W)
BLK-20-X1	2,399	70	100
BLK-40-X1	4,260	100	150
BLK-60-X1	5,944	150	150
BLK-80-X1	8,815	200	250
BLK-100-X1	10,733	250	310
BLK-120-X1	15,807	350	400
BLK-150-X1	18,863	400	400

THE RIGHT BEAM PATTERN FOR YOUR APPLICATION

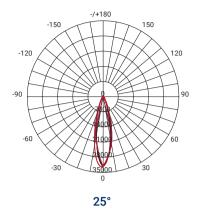
RSL optic package is engineered to deliver maximum footcandles efficiently where you need them, without wasted light or overspill.

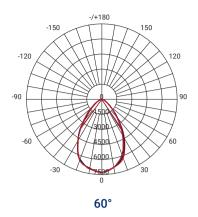
RSL offers complimentary lighting design services for our products using industry-leading AGI32 software, tailored for projects of all sizes in harsh and hazardous locations. We assist you in determining the number of fixtures needed, the types of lights to use, their optimal placement, and how to maximize energy savings—all within budget.

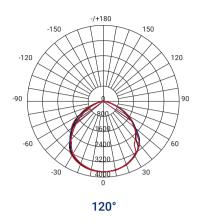
Simply fill out the form (https://dev.redskylighting.com/lighting-design) with a few key details, request a layout, and we'll bring your ideas to life within 2-5 business days.

Beam	NEMA/IESNA Type	Beam Description	Beam Projection Distance
30°	NEMA 3	Medium Narrow	
60°	NEMA 4	Medium	
90°	NEMA 5	Medium Wide	
120°	NEMA 6	Wide	→
T1	Туре І	Asymmetric distributions, well suited for narrow areas, such as Conveyor belts, Aisleways, Catwalks, Loading docks and Tunnels.	•
T2	Type II	Asymmetric distributions, well suited for narrow areas, such as roadways, paths and driveways.	
Т3	Type III	Asymmetric distributions, well suited for site / area perimeters, wide roadways, and open areas.	
Т5	NEMA 7 Type V (Square)	Very Wide: symmetrical pattern with excellent uniformity for large, open areas.	

N PHOTOMETRIC

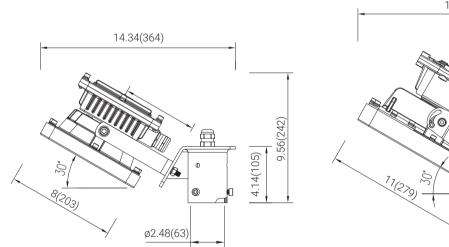


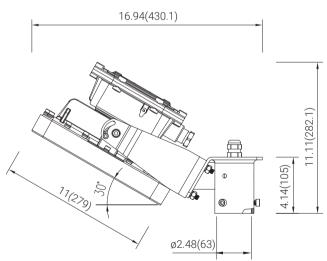




DIMENSIONS

unit: in(mm)

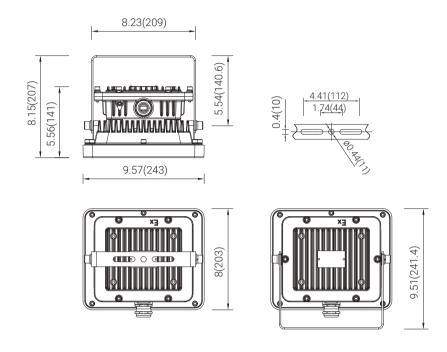


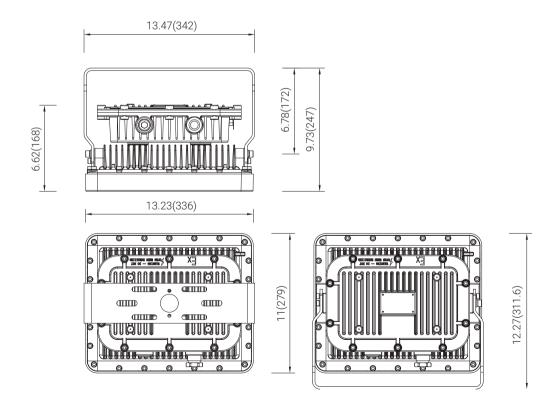


Stanchion



unit: in(mm)

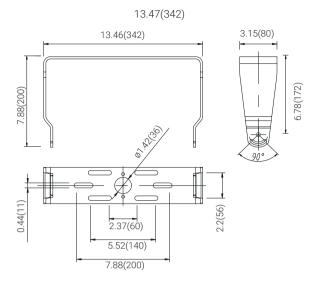




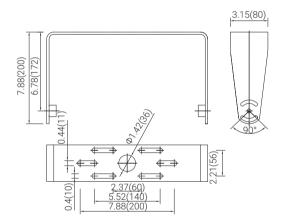
Yoke



unit: in(mm)



BLK-YOKE



YOKE-360Y

NAME OF THE PROPERTY OF THE PARTY OF THE PA

N Atmosphere Groups

Substance	Hazard Class	Division Groups	Zone Groups	
Acetylene		Group A	IIC	
Hydrogen	Class I	Group B	IIC	
Ethylene	Flammable	Group C	IIB	
Propane	Gases	Group D	IIA	
Methane		Group D	IIA^2	
Combustible Metal Dusts	Class II	Group E ¹	IIIC ³	
Combustible Carbonaceous Dust	Combustible	Group F	IIIB ³	
Combustible Dusts not in Group E or F (Flour, Grain, Wood, Plastics, Chemicals)	Dusts	Group G	IIIB ³	
Combustible Fibers and Flyings	Class III Fibers and Flyings	Not Applicable	IIIA³	
Note 1: Group E is applicable to Class II, Division 1 only.				

№ Temperature Classification

Max. Surface Temperatures	NEC®500 CEC®	NEC®500/IEC- Group II
450°C(842°F)	T1	T1
300°C(572°F)	T2	11
280°C(536°F)	T2A	
260°C(500°F)	T2B	T2
230°C(446°F)	T2C	12
215°C(419°F)	T2D	
200°C(392°F)	Т3	
180°C(256°F)	T3A	Т3
165°C(329°F)	T3B	
160°C(320°F)	T3C	
135°C(275°F)	T4	Τ.4
120°C(248°F)	T4A	T4
100°C(212°F)	T5	T5
85°C(185°F)	T6	Т6

Classification of Divisions and Zones

Hazard Level	Division Scheme	Zone Scheme	Definitions
Continuous Hazard	Division 1	Zone 0 / Zone 20	A place in which an explosive atmosphere is continually present
Intermittent Hazard		Zone 1 / Zone 21	A place in which an explosive atmosphere is likely to occur in normal operation
Hazard Under Abnormal Conditions	Division 2	Zone 2 / Zone 22	A place in which an explosive atmosphere is not likely to occur in normal operation, but may occur for short periods

№ IP Codes

1st No.	Solid Objects
0	No protection
1	Objects greater than 50mm
2	Objects greater than 12.5mm
3	Objects greater than 2.5mm
4	Objects greater than 1mm
5	Dust protected
6	Dust proof
2nd No.	Liquids
0	No protection
1	Vertically dripping
2	Dripping up to 15°
3	Limited spraying
4	Splashing from all directions
5	Hosing jets from all directions
6	Strong hosing jets from all directions
7	Temporary immersion
8	Continuous immersion
9	Steam-jet cleaning

N IK Ratings

IK Code	Level of Protection Achieved
IK00	Not protected
IK01	Protected against 0.14 joules impact
IK02	Protected against 0.2 joules impact
IK03	Protected against 0.35 joules impact
IK04	Protected against 0.5 joules impact
IK05	Protected against 0.7 joules impact
IK06	Protected against 1 joules impact
IK07	Protected against 2 joules impact
IK08	Protected against 5 joules impact
IK09	Protected against 10 joules impact
IK10	Protected against 20 joules impact

Note 2: Methane is a Group IIA Gas for non-mining applications.

Note 3: Group IIIA, IIIB and IIIC have not been adopted by the Canadian Electrical Code.



1(262) 456-5002

contact@redskylighting.com www.redskylighting.com **RED SKY LIGHTING LLC**

9370 Pittsburgh Ave Rancho Cucamonga, CA 91730, USA

Disclaimer

The product information provided is, to the best of Red Sky Lighting's knowledge, accurate as of the date of publication. However, purchasers and end-users of Red Sky Lighting's products should refer to the documentation available on www.redskylighting.com for the most up-to-date and controlling product specifications, installation manuals, sales terms and conditions, and warranty terms. To the extent any contract is formed for the sale of Red Sky Lighting's products, whether directly with Red Sky Lighting or through any third party, the versions of such documentation posted on www.redskylighting.com as of the date of sale shall govern and prevail over any inconsistent information that may be provided elsewhere. In the event of a conflict between the information contained in this document and that available on www.redskylighting.com, the website documentation shall control.